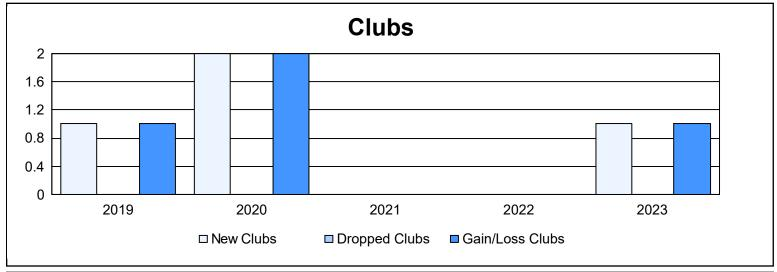
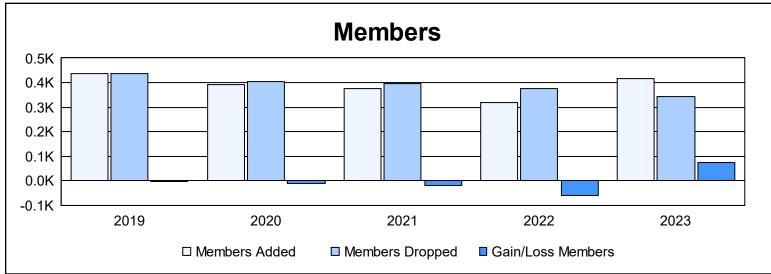
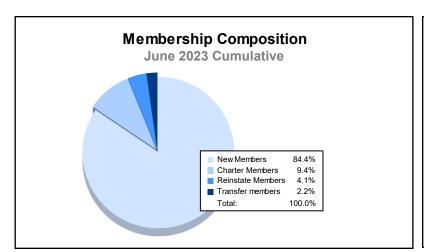
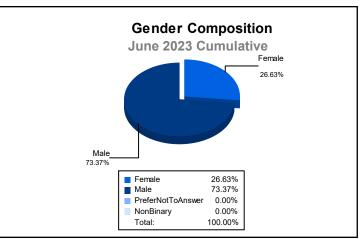
District 300A 5 As of June 2023 Cumulative

Year	New Clubs	Dropped Clubs	Gain/ Loss Clubs	New Members	Charter Members	Reinstate Members	Transfer Members	Total Member Added	Total Members Dropped	Gain/ Loss Members
2018-2019	1	0	1	361	45	19	10	435	436	-1
2019-2020	2	0	2	289	83	14	7	393	406	-13
2020-2021	0	0	0	318	7	46	6	377	395	-18
2021-2022	0	0	0	288	1	24	4	317	375	-58
2022-2023	1	0	1	352	39	17	9	417	342	75
Average	1	0	1	322	35	24	7	388	391	-3









MBR0065 Page 2 of 2 5/10/2024 0:29:25PM